Introduction to Plasma Physics

Greg Hammett

w3.pppl.gov/~hammett/talks

Department of Astrophysical Sciences Princeton University

National Undergraduate Fellowship Program in Plasma Physics and Fusion Engineering June 10, 2008

acknowledgements: Many slides borrowed from Prof. Fisch, Prof. Goldston, others

Introduction to Plasma Physics

- Visual gallery of wide variety of plasmas & applications: space & astrophysics, plasma etching, ...
- Overview of status of magnetic fusion energy research
- Fundamentals of plasmas:
 - 4th state of matter
 - weak coupling between pairs of particles, but
 - strong collective interactions:
 - Debye shielding
 - electron plasma oscillations
 - hierarchy of length scales, expressed in terms of fundamental plasma parameter

 $\Lambda = \#$ of particles in a Debye sphere

Erupting Prominences (plasma in magnetic loops)


From NASA SOHO Satellite:

1998/03/31 15:33:25

http://sohowww.nascom.nasa.gov/bestofsoho/Movies/EIT304_Apr98/EIT304_Apr98.mpg http://sohowww.nascom.nasa.gov/bestofsoho/movies See also Japanese Yohkoh satellite: <u>http://www.lmsal.com/SXT/</u> Movie of a solar flare.


interaction of plasma & magnetic field loops above the surface of the sun

From NASA TRACE Satellite



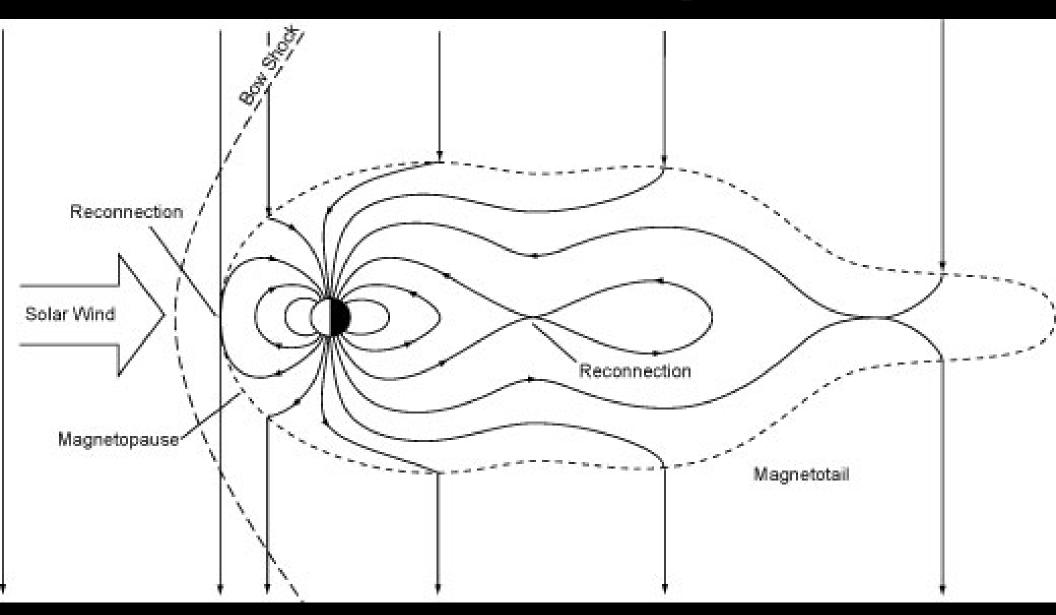
http://trace.lmsal.com/Science/ScientificResults/trace_cdrom/movie/flare_1216_color_lab.mov http://trace.lmsal.com/Science/ScientificResults/trace_cdrom/html/mov_page.html lots more stuff: <u>http://trace.lmsal.com/POD/TRACEpod.html#movielist</u> Movie of Coronal Mass Ejection.

interaction of plasma & magnetic field loops above the surface of the sun



From NASA TRACE Satellite

http://trace.lmsal.com/Science/ScientificResults/trace_cdrom/movie/cme_195_color_lab.mov http://trace.lmsal.com/Science/ScientificResults/trace_cdrom/html/mov_page.html lots more stuff: http://trace.lmsal.com/POD/TRACEpod.html#movielist Earth's magnetosphere protects from the solar wind. Magnetic reconnection in magnetotail observed to accelerate electrons to relativistic speeds



http://berkeley.edu/news/media/releases/2002/11/07_space.html

http://en.wikipedia.org/wiki/Image:Magnetosphere_simple.jpg

Supernova blast wave

Plasma processes important in astrophysical shocks, particle acceleration, origin of cosmic rays, galactic magnetic fields,

Cygnus Loop viewed by NASA Hubble Space Telescope http://hubblesite.org/newscenter/archive/releases/1995/11

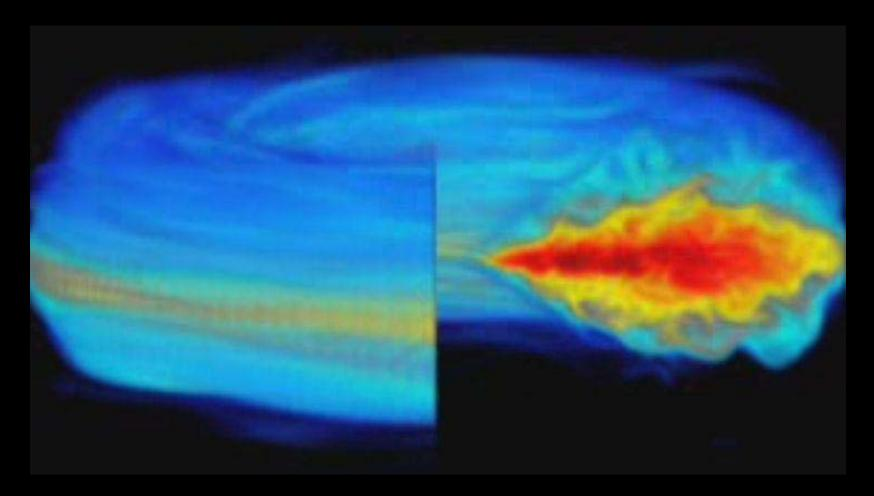




Hubble's view of the Eagle Nebula

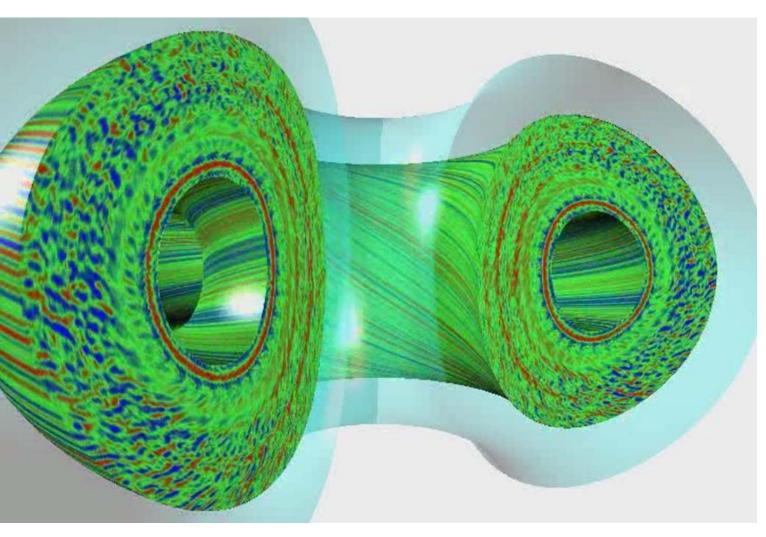
http://hubblesite.org/newscenter/archive/releases/1995/44

Plasma instability explains turbulence in accretion disks in astrophysics



Hawley & Balbus et al., Computer Simulation of Magneto-Rotational Instability Turbulence <u>http://www.astro.virginia.edu/~jh8h/</u> http://www.astro.virginia.edu/VITA/papers/torus3d/densityminchunk.mpg

5-D Gyrokinetic Simulation of Tokamak Plasma Turbulence with Candy & Waltz GYRO Code



Another example of complex plasma behavior.

Movie of density fluctuations from GYRO simulation <u>http://fusion.gat.com/THEORY/images/0/0f/N32o6d0.8.mpg</u> from <u>http://fusion.gat.com/theory/Gyromovies</u>

Waltz, Austin, Burrell, Candy, PoP 2006

500 radii x 32 complex toroidal modes (96 binormal grid points) x 10 parallel points along half-orbits x 8 energies x 16 v||/v, 12 hours on ORNL Cray X1E with 256 MSPs

Many Industrial/Commercial Applications of Plasmas

Processing: Surface Processing, Nonequilibrium (low pressure), Thermal (high pressure) **Volume Processing:** Flue gas treatment, Metal recovery, Waste treatment **Chemical Synthesis:** Plasma spraying, Diamond film deposition, Ceramic powders **Light Sources:** High intensity discharge lamps, Low pressure lamps, Specialty sources Surface Treatment: Ion implantation, Hardening, Welding, Cutting, Drilling **Space propulsion:** plasma thrusters, fusion powered propulsion Flat-Panel Displays: Field-emitter arrays, Plasma displays **Radiation Processing**: Water purification, Plant growth Switches: Electric Power, Pulsed power Energy Convertors: MHD converters, Thermionic energy converters **Medicine:** Surface treatment, Instrument sterilization **Beam Sources Lasers:** Free-electron lasers, X-ray lasers **Material Analysis**

High-power RF sources



- 01-Plasma TV
- 02-Plasma-coated jet turbine blades
- 03-Plasma-manufactured LEDs in panel
- 04—Diamondlike plasma CVD eyeglass coating
- 05-Plasma ion-implanted artificial hip
- 06-Plasma laser-cut cloth
- 07-Plasma HID headlamps
- 08-Plasma-produced H, in fuel cell

- 09-Plasma-aided combustion
- 10-Plasma mulfler
- 11-Plasma ozone water purification
- 12-Plasma-deposited LCD screen
- Plasma-deposited silicon for solar cells
- 14-Plasma-processed microelectronics
- 15 Plasma-sterilization in pharmaceutical production

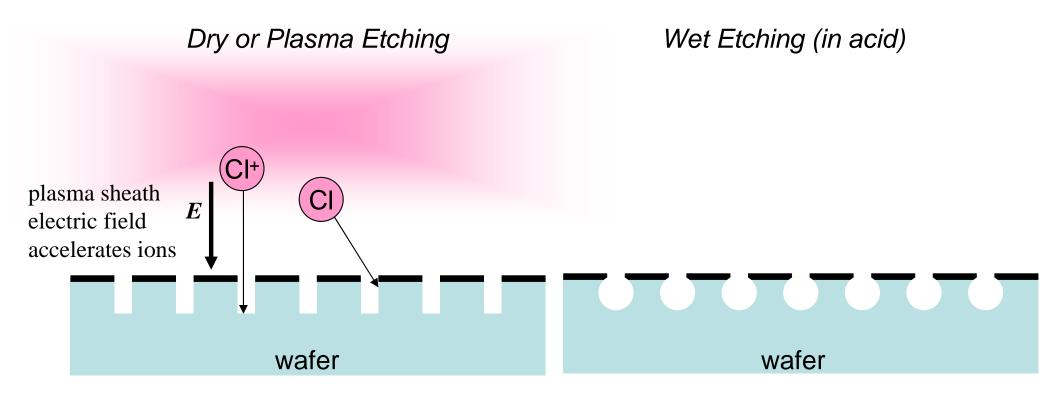
- 16-Plasma-treated polymers
- 17—Plasma-treated textiles
- 18-Plasma-treated heart stent
- 19—Plasma-deposited diffusion barriers for containers
- 20-Plasma-sputtered window glazing
- 21-Compact fluorescent plasma lamp

Many applications of plasmas

Plasmas in the Kitchen. Plasmas and the technologies they enable are pervasive in our everyday life. Each one of us touches or is touched by plasma-enabled technologies every day. Products from microelectronics, large-area displays, lighting, packaging, and solar cells to jet engine turbine blades and biocompatible human implants either directly use or are manufactured with, and in many cases would not exist without, the use of plasmas. The result is an improvement in our quality of life and economic competitiveness.

Plasma Science: Advancing Knowledge in the National Interest (2007), National Research Council, <u>http://books.nap.edu/openbook.php?record_id=11960&page=9</u>

Plasma etching can make smaller features



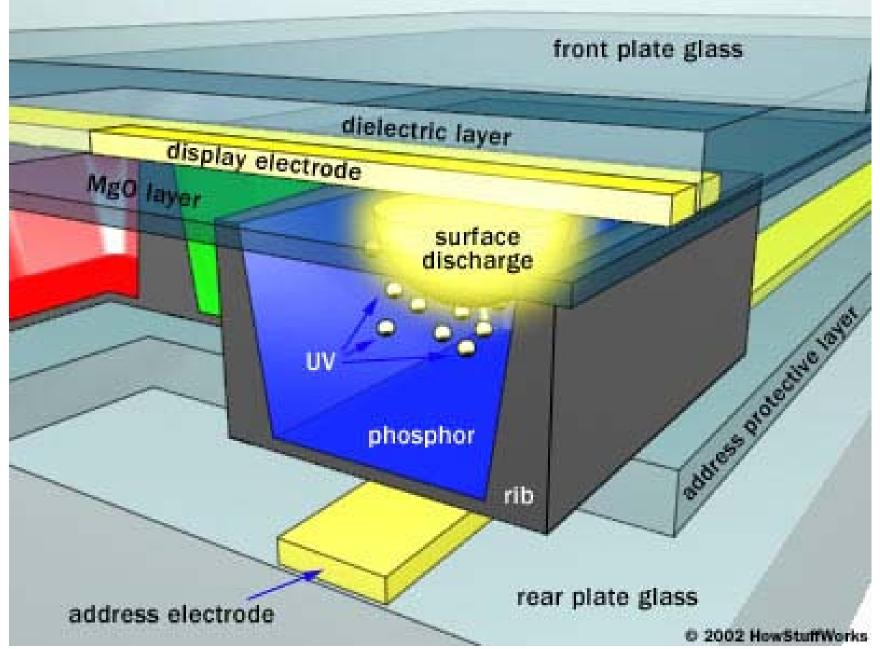
 $Si(s) + 2CI(g) + ion energy \rightarrow SiCI_2(g)$

The directional ion energy drives the chemical reaction *only* at the bottom of the microscopic feature. Plasma also produces highly reactive ions.

In wet chemistry, the chemical reaction occurs on all surfaces at the same rate. Very small features can not be microfabricated since they eventually overlap each other.


Based on Prof. Jeff Hopwood, Tufts Univ., <u>http://www.ece.tufts.edu/~hopwood/lab/tools.htm</u> http://www.ece.tufts.edu/~hopwood/lab/images/Introduction to Plasmas (lectures 1 and 2).ppt

Plasma TV



Plasma Thrusters used on Satellites

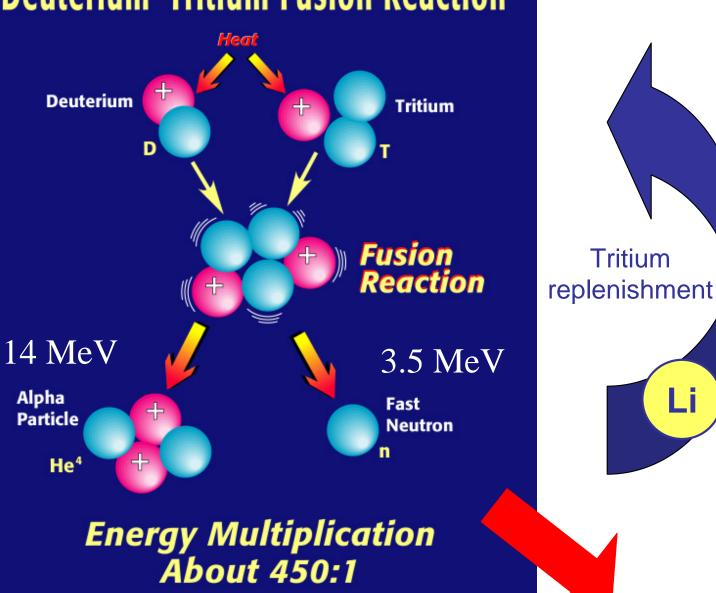
Plasma thrusters have much higher exhaust velocity than chemical rockets: reduces amount of propellant that must be carried. Can be powered by solar panels, fission, or fusion.



Hall Thruster developed at PPPL

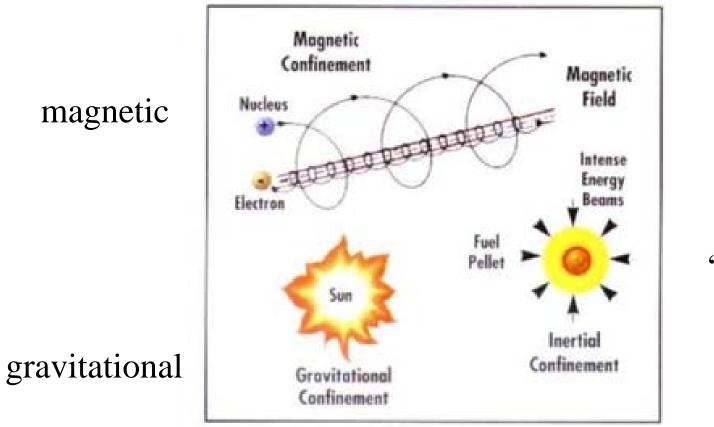
Deuterium-Tritium Fusion Reaction





Electricity Hydrogen

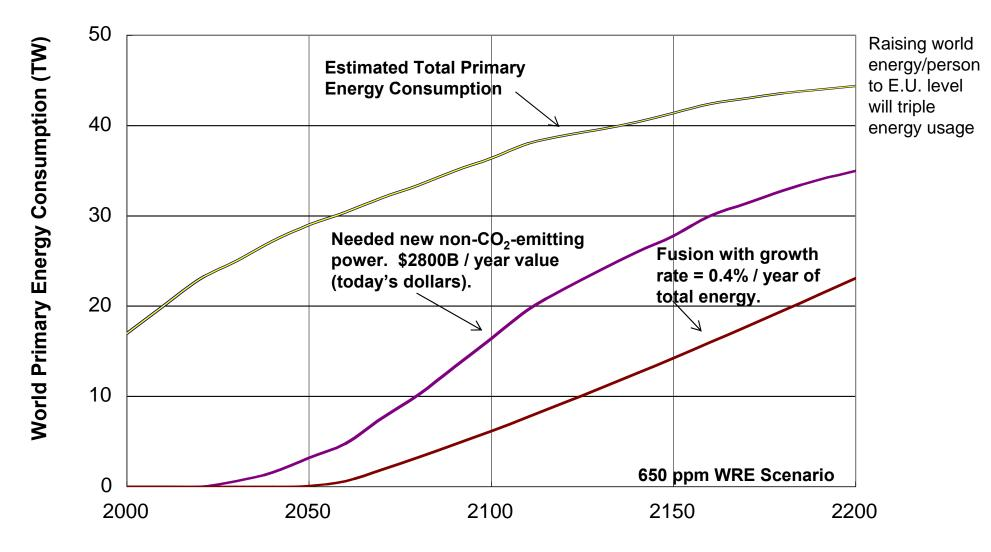
Plasma Confinement



"inertia"

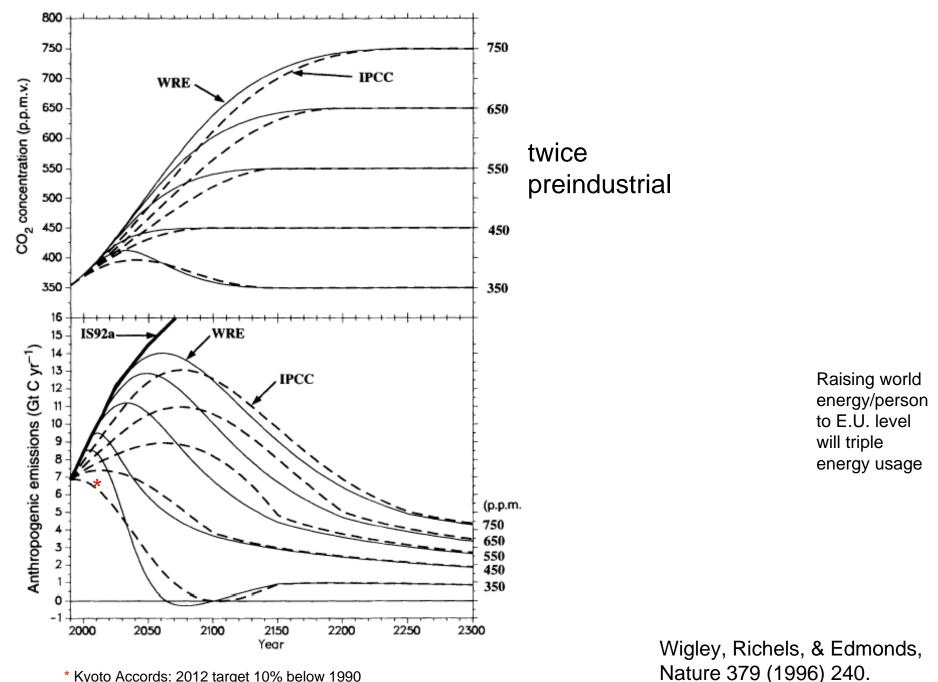
The Value of Fusion-Produced Energy is 12,000x Greater than the Development Cost

Return on investment still ~40:1 payoff after discounting for Net Present Value, 20% advantage over other energy sources, 50% chance of success, 1/3 payoff to U.S.



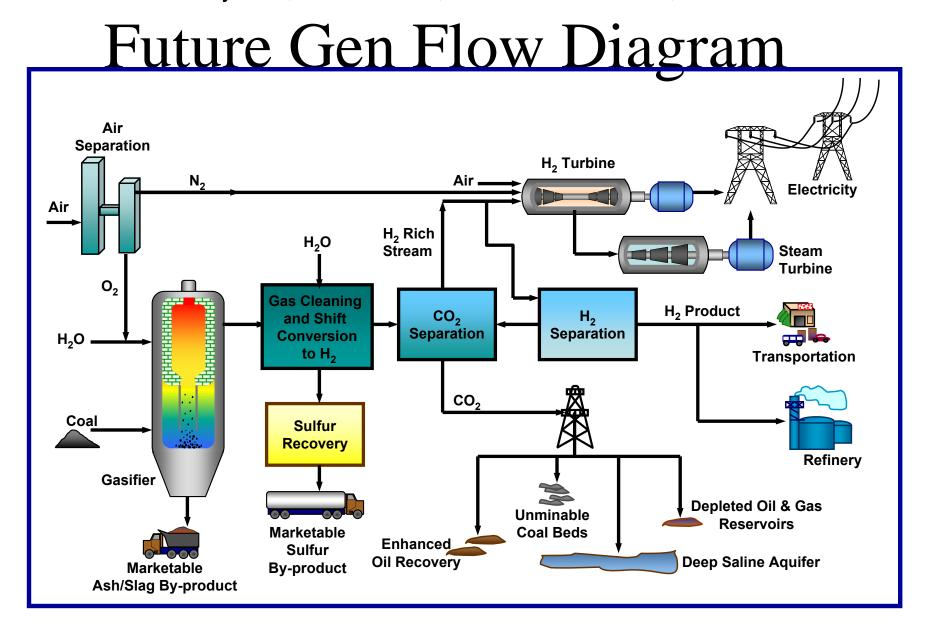
Total value ~ \$296T at \$0.02 per kWhr thermal (\$FY2002)

Large CO2 Emissions cuts needed to stabilize CO2 & associated global warming



^{*} Kyoto Accords: 2012 target 10% below 1990

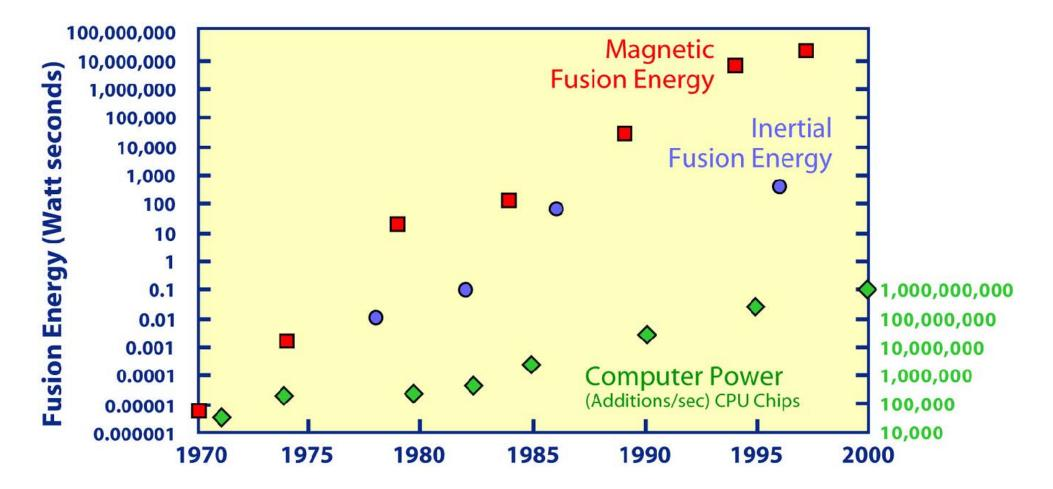
GWH: Adequate reductions in CO2 over next 30-40 years probably possible with improved efficiency, windmills, fission, CO2 sequestration, etc. But after 30-40 years, need fusion, or fission breeders, or ??



Fusion can be an Attractive Domestic Energy Source

- Abundant fuel, available to all nations
 - Deuterium and lithium easily available for thousands of years
- Environmental advantages
 - No carbon emissions, short-lived radioactivity
- Can't blow up, resistant to terrorist attack
 - Less than a minute's worth of fuel in the chamber
- Low risk of nuclear materials proliferation
 - No fissile or fertile materials required
- Compact relative to solar, wind and biomass
 - Modest land usage
- Not subject to daily, seasonal or regional weather variation, no requirement for local CO₂ sequestration.
 - Not limited in its contribution by need for large-scale energy storage or extreme-distance transmission
- Cost of power estimated similar to coal, fission
- Can produce electricity and hydrogen
 - Complements other nearer-term energy sources


Progress in Fusion Energy has Outpaced Computer Speed



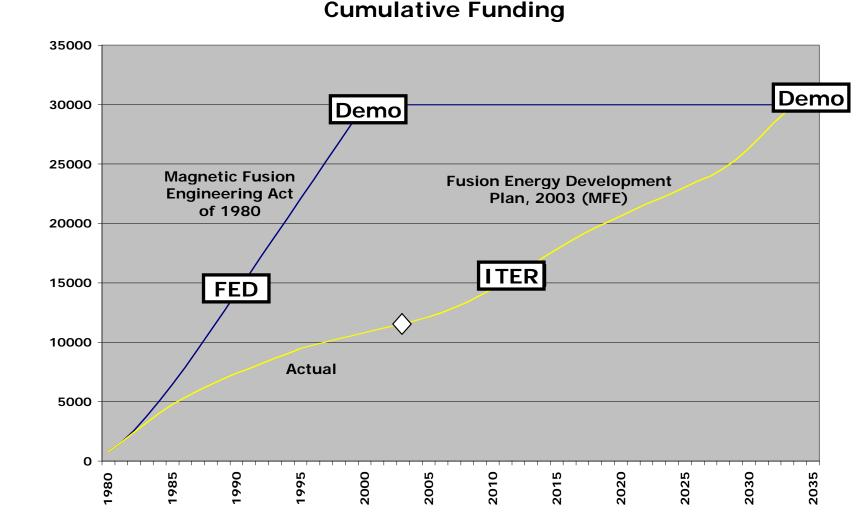
Some of the progress in computer speed can be attributed to plasma science.

TFTR

Tokamak Fusion Test Reactor (1982-1997) made 10 MW fusion power



The Estimated Development Cost for Fusion Energy is Essentially Unchanged since 1980



On budget, if not on time.

\$30B development cost tiny compared to >\$100 Trillion energy needs of 21st century and potential costs of global warming. Still 40:1 payoff after discounting 50+ years.

\$M, FY02


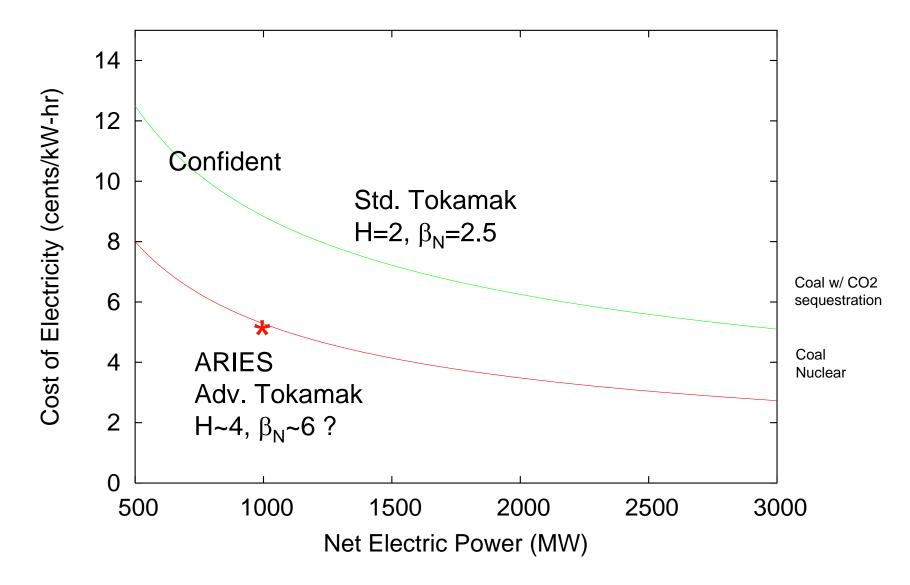


Figure 1.2.1-2 ITER Tokamak Cutaway

Parameter	400 MW	500 MW
R/a (m/m)	6.2/2.0	6.2/2.0
Volume (m ³)	831	831
Surface (m ²)	683	683
Sep.length (m)	18.2	18.2
S _{cross-sect.} (m ²)	21.9	21.9
B_T (T)	5.3	5.3
I _P (MA)	15.0	15.0
$\kappa_X\!/\!\delta_X$	1.85/0.48	1.85/0.48
κ95/δ95	1.70/0.33	1.70/0.33
$l_i(3)$	0.84	0.84
V_{loop} (mV)	75	75
q 95	3	3
$\beta_{\rm N}$	1.8	2.0
$< n_e > (10^{19} \mathrm{m}^{-3})$	10.1	11.3
$<\!\!n_e\!\!>\!\!/n_G$	0.85	0.94
<te> (keV)</te>	8.8	8.9
$< T_i > (keV)$	8.0	8.1
$<\!\!\beta_{\mathrm{T}}\!\!>$ (%)	2.5	2.8
β_p	0.65	0.72
• F		
Parameter	400 MW	500 MW
	400 MW 7 + 33	500 MW 17 + 33
$\frac{Parameter}{P_{RF} + P_{NB} (MW)}$		
$\begin{array}{ c c } \hline Parameter \\ \hline P_{RF} + P_{NB} \left(MW \right) \end{array}$	7 + 33	17 + 33
$\begin{tabular}{ c c c c } \hline P_{RF} + P_{NB} (MW) \\ \hline P_{OH} & (MW) \end{tabular}$	$ \begin{array}{r} 7 + 33 \\ 1 \\ 121 \\ 21 \end{array} $	$ \begin{array}{r} 17 + 33 \\ 1 \\ 151 \\ 26 \\ \end{array} $
$\begin{tabular}{ c c c c c } \hline Parameter \\ \hline P_{RF} + P_{NB} (MW) \\ \hline P_{OH} (MW) \\ \hline P_{TOT} (MW) \\ \hline \end{tabular}$	$ \begin{array}{r} 7 + 33 \\ 1 \\ 121 \\ 21 \\ 8 \end{array} $	$ \begin{array}{r} 17 + 33 \\ 1 \\ 151 \\ 26 \\ 8 \end{array} $
$\begin{tabular}{ c c c c c } \hline P_{RF} + P_{NB} (MW) \\ \hline P_{OH} & (MW) \\ \hline P_{TOT} & (MW) \\ \hline P_{BRM} & (MW) \\ \hline P_{SYN} & (MW) \\ \hline P_{LINE} & (MW) \\ \hline \end{tabular}$	$ \begin{array}{r} 7 + 33 \\ 1 \\ 121 \\ 21 \\ 8 \\ 18 \\ \end{array} $	$ \begin{array}{r} 17 + 33 \\ 1 \\ 151 \\ 26 \\ 8 \\ 27 \\ \end{array} $
$\begin{tabular}{ c c c c c } \hline P_{RF} + P_{NB} (MW) \\ \hline P_{OH} & (MW) \\ \hline P_{TOT} & (MW) \\ \hline P_{BRM} & (MW) \\ \hline P_{SYN} & (MW) \\ \hline P_{LINE} & (MW) \\ \hline P_{RAD} & (MW) \\ \hline \end{tabular}$	$ \begin{array}{r} 7 + 33 \\ 1 \\ 121 \\ 21 \\ 8 \\ 18 \\ 47 \\ \end{array} $	$ \begin{array}{r} 17 + 33 \\ 1 \\ 151 \\ 26 \\ 8 \\ 27 \\ 61 \\ \end{array} $
$\begin{tabular}{ c c c c c } \hline P_{RF} + P_{NB} (MW) \\ \hline P_{OH} & (MW) \\ \hline P_{TOT} & (MW) \\ \hline P_{BRM} & (MW) \\ \hline P_{SYN} & (MW) \\ \hline P_{LINE} & (MW) \\ \hline P_{RAD} & (MW) \\ \hline P_{FUS} & (MW) \\ \hline \end{tabular}$	$ \begin{array}{r} 7 + 33 \\ 1 \\ 121 \\ 21 \\ 8 \\ 18 \\ 47 \\ 400 \\ \end{array} $	$ \begin{array}{r} 17 + 33 \\ 1 \\ 151 \\ 26 \\ 8 \\ 27 \\ 61 \\ 500 \\ \end{array} $
$\begin{tabular}{ c c c c c } \hline P_{RF} + P_{NB} (MW) \\ \hline P_{OH} & (MW) \\ \hline P_{TOT} & (MW) \\ \hline P_{BRM} & (MW) \\ \hline P_{SYN} & (MW) \\ \hline P_{LINE} & (MW) \\ \hline P_{RAD} & (MW) \\ \hline P_{FUS} & (MW) \\ \hline P_{LOSS} / P_{L-H} \\ \hline \end{tabular}$	7 + 33 1 121 21 8 18 47 400 87/48	$ \begin{array}{r} 17 + 33 \\ 1 \\ 151 \\ 26 \\ 8 \\ 27 \\ 61 \\ 500 \\ 104/51 \\ \end{array} $
$\begin{tabular}{ c c c c c } \hline P_{RF} + P_{NB} (MW) \\ \hline P_{OH} & (MW) \\ \hline P_{TOT} & (MW) \\ \hline P_{BRM} & (MW) \\ \hline P_{SYN} & (MW) \\ \hline P_{LINE} & (MW) \\ \hline P_{RAD} & (MW) \\ \hline P_{FUS} & (MW) \\ \hline P_{LOSS} / P_{L-H} \\ \hline Q \\ \hline \end{tabular}$	$ \begin{array}{r} 7+33\\ 1\\ 121\\ 21\\ 8\\ 18\\ 47\\ 400\\ 87/48\\ 10\\ \end{array} $	$ \begin{array}{r} 17 + 33 \\ 1 \\ 151 \\ 26 \\ 8 \\ 27 \\ 61 \\ 500 \\ 104/51 \\ 10 \\ \end{array} $
$\begin{tabular}{ c c c c c } \hline P_{RF} + P_{NB} (MW) \\ \hline P_{OH} & (MW) \\ \hline P_{TOT} & (MW) \\ \hline P_{BRM} & (MW) \\ \hline P_{SYN} & (MW) \\ \hline P_{LINE} & (MW) \\ \hline P_{RAD} & (MW) \\ \hline P_{FUS} & (MW) \\ \hline P_{FUS} & (MW) \\ \hline P_{LOSS} / P_{L-H} \\ \hline Q \\ \hline \tau_E & (s) \\ \hline \end{tabular}$	$ \begin{array}{r} 7+33\\ 1\\ 121\\ 21\\ 8\\ 18\\ 47\\ 400\\ 87/48\\ 10\\ 3.7\\ \end{array} $	$ \begin{array}{r} 17 + 33 \\ 1 \\ 151 \\ 26 \\ 8 \\ 27 \\ 61 \\ 500 \\ 104/51 \\ 10 \\ 3.4 \\ \end{array} $
$\begin{tabular}{ c c c c c } \hline Parameter \\ \hline P_{RF} + P_{NB} (MW) \\ \hline P_{OH} & (MW) \\ \hline P_{TOT} & (MW) \\ \hline P_{BRM} & (MW) \\ \hline P_{SYN} & (MW) \\ \hline P_{SYN} & (MW) \\ \hline P_{LINE} & (MW) \\ \hline P_{RAD} & (MW) \\ \hline P_{FUS} & (MW) \\ \hline P_{LOSS} / P_{L-H} \\ \hline Q \\ \hline τ_E & (s) \\ \hline W_{th} & (MJ) \\ \hline \end{tabular}$	$ \begin{array}{r} 7+33\\ 1\\ 121\\ 21\\ 8\\ 18\\ 47\\ 400\\ 87/48\\ 10\\ 3.7\\ 320\\ \end{array} $	$ \begin{array}{r} 17 + 33 \\ 1 \\ 151 \\ 26 \\ 8 \\ 27 \\ 61 \\ 500 \\ 104/51 \\ 10 \\ 3.4 \\ 353 \\ \end{array} $
$\begin{tabular}{ c c c c c } \hline P_{RF} + P_{NB} (MW) \\ \hline P_{OH} & (MW) \\ \hline P_{TOT} & (MW) \\ \hline P_{TOT} & (MW) \\ \hline P_{BRM} & (MW) \\ \hline P_{SYN} & (MW) \\ \hline P_{LINE} & (MW) \\ \hline P_{RAD} & (MW) \\ \hline P_{FUS} & (MW) \\ \hline P_{FUS} & (MW) \\ \hline P_{LOSS} / P_{L-H} \\ \hline Q \\ \hline \tau_E & (S) \\ \hline W_{th} & (MJ) \\ \hline W_{fast} & (MJ) \\ \hline \end{tabular}$	$ \begin{array}{r} 7+33\\ 1\\ 121\\ 21\\ 8\\ 18\\ 47\\ 400\\ 87/48\\ 10\\ 3.7\\ 320\\ 32\\ \end{array} $	$ \begin{array}{r} 17 + 33 \\ 1 \\ 151 \\ 26 \\ 8 \\ 27 \\ 61 \\ 500 \\ 104/51 \\ 10 \\ 3.4 \\ 353 \\ 34 \\ \end{array} $
$\begin{tabular}{ c c c c c } \hline Parameter \\ \hline P_{RF} + P_{NB} (MW) \\ \hline P_{OH} & (MW) \\ \hline P_{TOT} & (MW) \\ \hline P_{BRM} & (MW) \\ \hline P_{SYN} & (MW) \\ \hline P_{SYN} & (MW) \\ \hline P_{LINE} & (MW) \\ \hline P_{RAD} & (MW) \\ \hline P_{FUS} & (MW) \\ \hline P_{FUS} & (MW) \\ \hline P_{LOSS} / P_{L-H} \\ \hline Q \\ \hline \tau_E & (s) \\ \hline W_{th} & (MJ) \\ \hline W_{fast} & (MJ) \\ \hline H_{H98} (y,2) \\ \hline \end{tabular}$	$ \begin{array}{r} 7+33\\ 1\\ 121\\ 21\\ 8\\ 18\\ 47\\ 400\\ 87/48\\ 10\\ 3.7\\ 320\\ 32\\ 1.0\\ \end{array} $	$ \begin{array}{r} 17 + 33 \\ 1 \\ 151 \\ 26 \\ 8 \\ 27 \\ 61 \\ 500 \\ 104/51 \\ 10 \\ 3.4 \\ 353 \\ 34 \\ 1.0 \\ \end{array} $
$\label{eq:product} \hline P_{RF} + P_{NB} (MW) \\ \hline P_{OH} (MW) \\ \hline P_{TOT} (MW) \\ \hline P_{TOT} (MW) \\ \hline P_{BRM} (MW) \\ \hline P_{SYN} (MW) \\ \hline P_{LINE} (MW) \\ \hline P_{LINE} (MW) \\ \hline P_{RAD} (MW) \\ \hline P_{FUS} (MW) \\ \hline P_{LOSS} / P_{L-H} \\ \hline Q \\ \hline \tau_E (s) \\ \hline W_{th} (MJ) \\ \hline W_{fast} (MJ) \\ \hline H_{H98 (y,2)} \\ \hline \tau_{He}^* / \tau_E \\ \hline \end{array}$	$\begin{array}{r} 7+33\\ 1\\ 121\\ 21\\ 8\\ 18\\ 47\\ 400\\ 87/48\\ 10\\ 3.7\\ 320\\ 32\\ 1.0\\ 5\\ \end{array}$	$ \begin{array}{r} 17 + 33 \\ 1 \\ 151 \\ 26 \\ 8 \\ 27 \\ 61 \\ 500 \\ 104/51 \\ 10 \\ 3.4 \\ 353 \\ 34 \\ 1.0 \\ 5 \end{array} $
$\label{eq:product} \hline P_{RF} + P_{NB} (MW) \\ \hline P_{OH} (MW) \\ \hline P_{TOT} (MW) \\ \hline P_{TOT} (MW) \\ \hline P_{BRM} (MW) \\ \hline P_{SYN} (MW) \\ \hline P_{LINE} (MW) \\ \hline P_{LINE} (MW) \\ \hline P_{RAD} (MW) \\ \hline P_{FUS} (MW) \\ \hline P_{FUS} (MW) \\ \hline P_{LOSS} / P_{L-H} \\ \hline Q \\ \hline \tau_E (S) \\ \hline W_{th} (MJ) \\ \hline W_{fast} (MJ) \\ \hline H_{H98 (y,2)} \\ \hline \tau_{He}^{*} / \tau_E \\ \hline Z_{eff, ave} \\ \hline \hline$	$\begin{array}{r} 7+33\\ 1\\ 121\\ 21\\ 8\\ 18\\ 47\\ 400\\ 87/48\\ 10\\ 3.7\\ 320\\ 32\\ 1.0\\ 5\\ 1.66\\ \end{array}$	$ \begin{array}{r} 17 + 33 \\ 1 \\ 151 \\ 26 \\ 8 \\ 27 \\ 61 \\ 500 \\ 104/51 \\ 10 \\ 3.4 \\ 353 \\ 34 \\ 1.0 \\ 5 \\ 1.72 \\ \end{array} $
$\label{eq:product} \hline P_{RF} + P_{NB} (MW) \\ \hline P_{OH} (MW) \\ \hline P_{TOT} (MW) \\ \hline P_{TOT} (MW) \\ \hline P_{BRM} (MW) \\ \hline P_{SYN} (MW) \\ \hline P_{LINE} (MW) \\ \hline P_{RAD} (MW) \\ \hline P_{RAD} (MW) \\ \hline P_{FUS} (MW) \\ \hline P_{FUS} (MW) \\ \hline P_{LOSS}/P_{L-H} \\ \hline Q \\ \hline \tau_E (S) \\ \hline W_{th} (MJ) \\ \hline W_{fast} (MJ) \\ \hline H_{H98} (y,2) \\ \hline \tau_{He} / \tau_E \\ \hline Z_{eff, ave} \\ \hline f_{He,axis / ave} (\%) \\ \hline \end{array}$	$\begin{array}{r} 7+33\\ 1\\ 121\\ 21\\ 8\\ 18\\ 47\\ 400\\ 87/48\\ 10\\ 3.7\\ 320\\ 32\\ 1.0\\ 5\\ 1.66\\ 4.3/3.2\\ \end{array}$	$ \begin{array}{r} 17 + 33 \\ 1 \\ 151 \\ 26 \\ 8 \\ 27 \\ 61 \\ 500 \\ 104/51 \\ 10 \\ 3.4 \\ 353 \\ 34 \\ 1.0 \\ 5 \\ 1.72 \\ 4.4/3.2 \\ \end{array} $
$\label{eq:product} \hline P_{RF} + P_{NB} (MW) \\ \hline P_{OH} (MW) \\ \hline P_{TOT} (MW) \\ \hline P_{TOT} (MW) \\ \hline P_{BRM} (MW) \\ \hline P_{SYN} (MW) \\ \hline P_{LINE} (MW) \\ \hline P_{LINE} (MW) \\ \hline P_{RAD} (MW) \\ \hline P_{FUS} (MW) \\ \hline P_{FUS} (MW) \\ \hline P_{LOSS} / P_{L-H} \\ \hline Q \\ \hline \tau_E (S) \\ \hline W_{th} (MJ) \\ \hline W_{fast} (MJ) \\ \hline H_{H98 (y,2)} \\ \hline \tau_{He}^{*} / \tau_E \\ \hline Z_{eff, ave} \\ \hline \hline$	$\begin{array}{r} 7+33\\ 1\\ 121\\ 21\\ 8\\ 18\\ 47\\ 400\\ 87/48\\ 10\\ 3.7\\ 320\\ 32\\ 1.0\\ 5\\ 1.66\\ \end{array}$	$ \begin{array}{r} 17 + 33 \\ 1 \\ 151 \\ 26 \\ 8 \\ 27 \\ 61 \\ 500 \\ 104/51 \\ 10 \\ 3.4 \\ 353 \\ 34 \\ 1.0 \\ 5 \\ 1.72 \\ \end{array} $

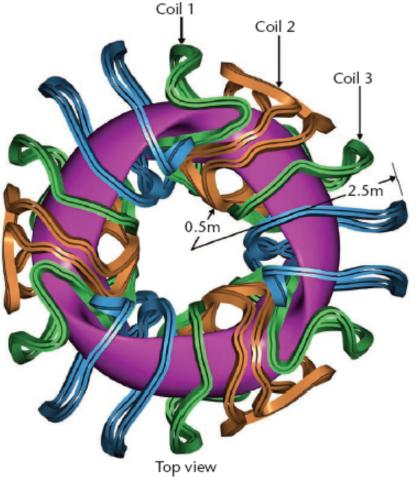
 \downarrow turbulence & $\uparrow \beta$ could significantly improve fusion

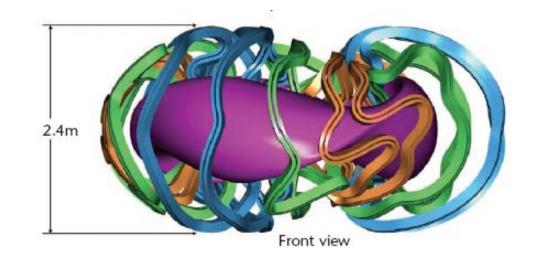


From Galambos, Perkins, Haney, & Mandrekas 1995 Nucl.Fus. (very good), scaled to match more detailed ARIES-AT reactor design study (2001), http://aries.ucsd.edu/ARIES/

Improved Stellarator Designs

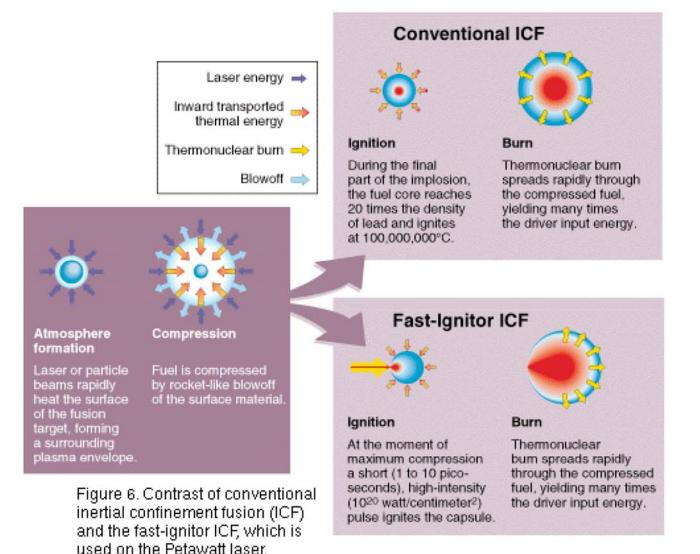
- Magnetic field twist & shear provided by external coils, not plasma currents. Steady state & more stable. Appears to exceed Greenwald density limit, MHD beta limits, eliminate disruptions.
- Computer optimized designs much better than 1950-60 slide rules?
- Hidden symmetry discovered after 40 years: quasi-toroidal symmetry (of $|\vec{B}|$ in flux-coordinates)



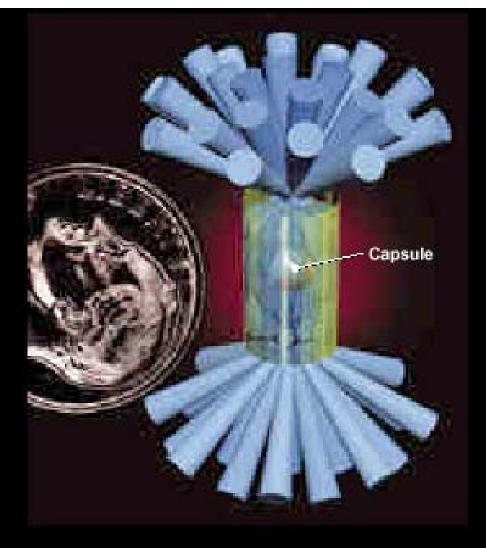


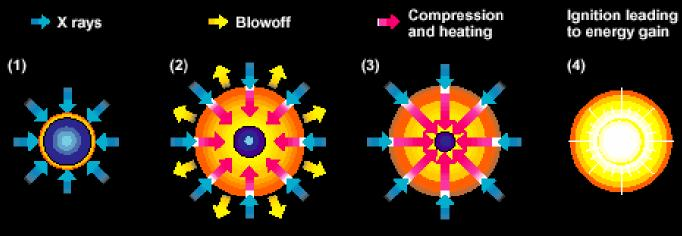


Inertial Confinement Fusion



Using lasers to create high energy density conditions

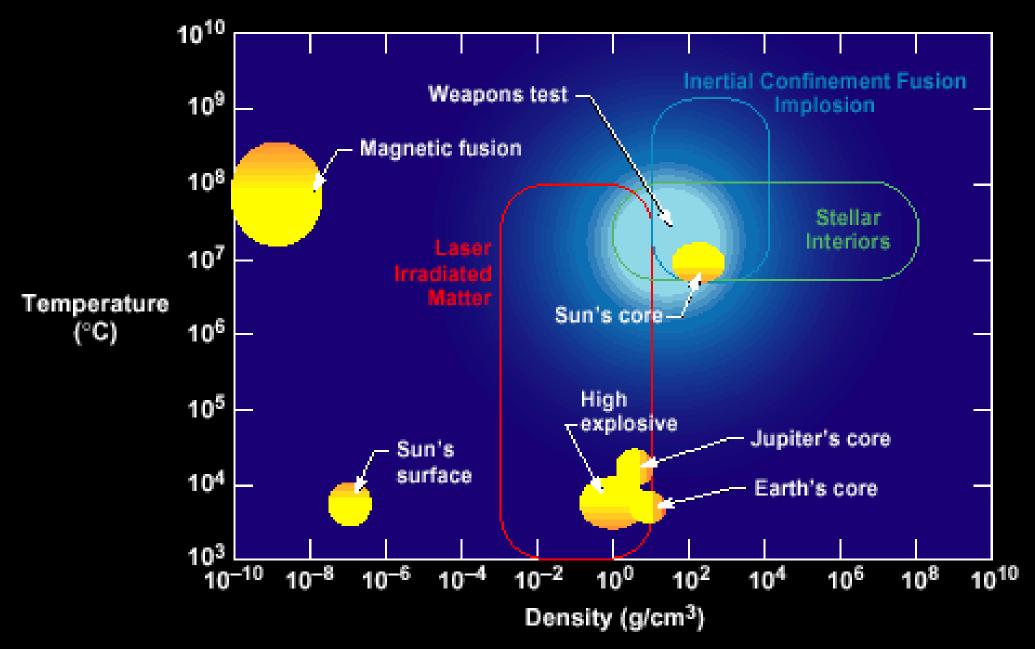




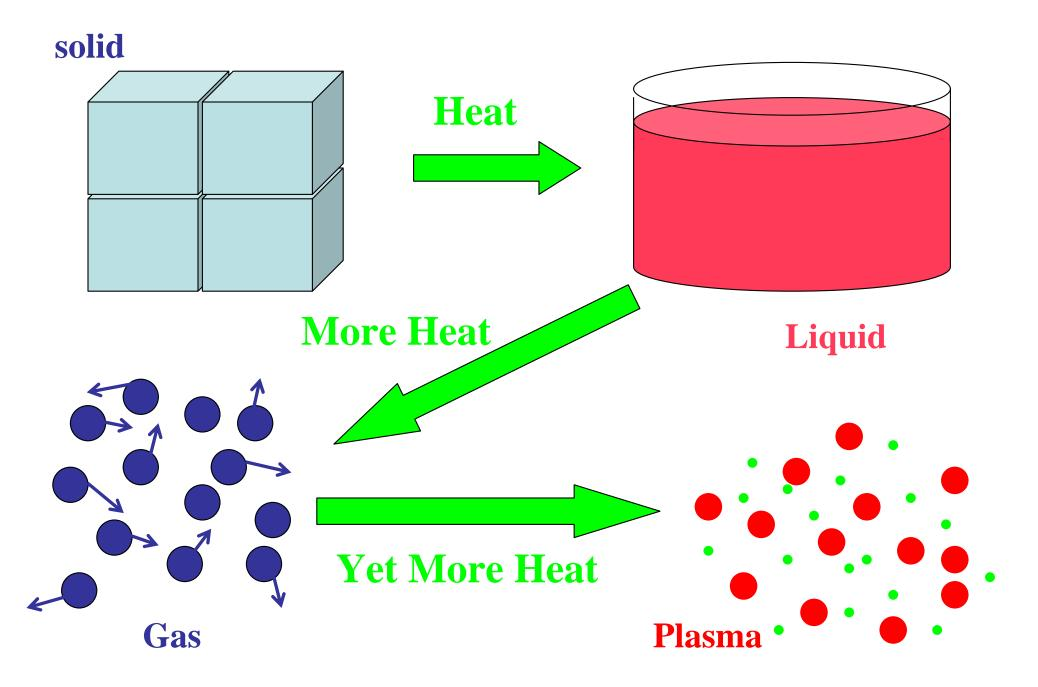
NIF Target Chamber



Plasma Regimes for Fusion



Plasma--4th State of Matter



States of Matter

1. Just an approximation, not a material property.

2. Depends on time scales, space scales, and physics of interest





Standard Definition of Plasma

- The standard definition of a plasma is as the 4th state of matter (solid, liquid, gas, plasmas), where the material has become so hot that electrons are no longer bound to individual nuclei. Thus a plasma is electrically conducting, and can exhibit collective dynamics.
- In other words, a plasma is an ionized gas.
- Implies that the potential energy of a particle with its nearest neighboring particles is weak compared to their kinetic energy (otherwise electrons would be bound to ions):

```
(see next page)
```

- This is the ideal "weakly-coupled plasma" limit.
- Even though the interaction between any pair of particles is typically weak, the collective interactions between many particles is strong. 2 examples: Debye Shielding & Plasma Oscillations.

Weak-coupling between nearest neighbor particles in a plasma

Typical distance between nearest neighbor particles $L_1 \sim n^{-1/3}$ I.e., a cube that contains on average 1 particle has a width L_1 such that $L_1^3 n \approx 1$

 $\frac{P.E.}{K.E.} = \frac{\text{Typical Potential Energy between nearest neighbors}}{\text{Typical Kinetic energy of a particle}}$ $\approx \frac{e\Phi}{\frac{1}{2}mv^2} \approx \frac{e^2/L_1}{\frac{1}{2}mv^2} \sim \frac{e^2n^{1/3}}{T}$ for typical ITER parameters, T ≈ 10 keV, n ≈ 10¹⁴ / cm³, P.E./K.E. ~ 10⁻⁶

(*T* usually measured in energy units in plasma physics, so Boltzmann's constant $k_B = I$)

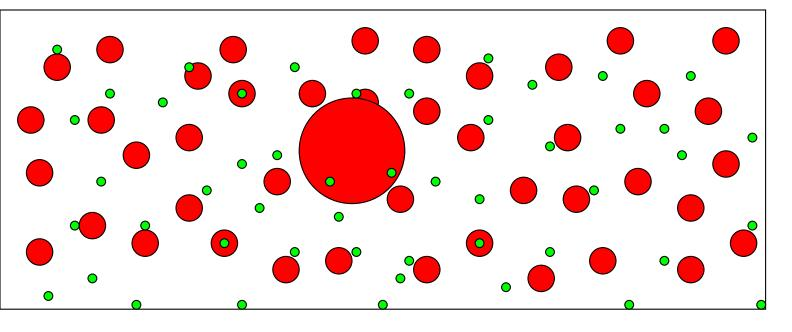
Broader Definition of Plasma

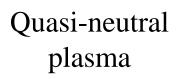
- The electron temperature needs to be above ~0.3-1 eV in order to have most hydrogen ionized in thermal equilibrium. However, at lower temperatures can have weakly ionized plasmas (where plasma effects are still important), single species plasmas (pure electrons or pure ions, so there is no recombination), or non-equilibrium plasmas (at low density it takes a long time to recombine).
- Single-species non-neutral plasmas include intense charged particle beams where the self-interactions of the beam become important relative to external forces.
- A broader definition of a plasma could include matter which is electrically conducting even if the weak-coupling approximation doesn't hold. There are "strongly-coupled plasmas", "plasma crystal" states....
- An unconventional plasma at extreme conditions involving the strong nuclear force and not just electric forces: quark-gluon plasma ("Big Bang Goo", NYT headline for article on RHIC results by J. Glanz, plasma physicist turned journalist).
- However, here we will focus on the conventional or ideal limit of "weakly-coupled plasmas"

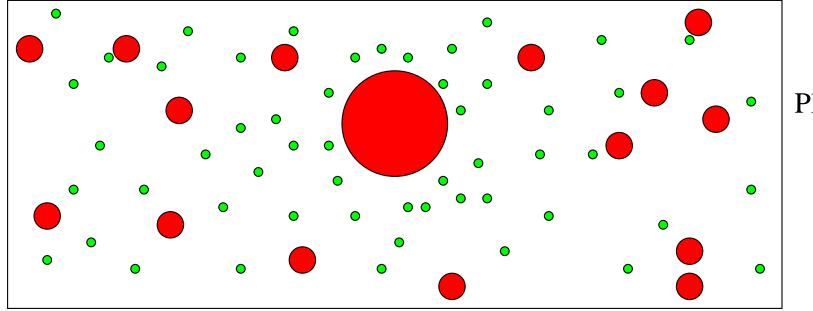
Properties of Plasma

- 1. Conducting medium, with many degrees of freedom
- 2. Shields electric fields
- 3. Supports many waves:
 - 1. vacuum waves, such as light waves
 - 2. Gas waves, such as sound waves
 - 3. A huge variety of new waves, based on electromagnetic coupling of constituent charged particles, and based on a variety of driving electric and magnetic fields

Plasma Shielding







Plasma Shielding

Plasma Debye Shielding



$$\nabla \bullet \vec{E} = 4\pi (\rho_T + \rho), \qquad \rho_T = Q\delta(\vec{r})$$

$$\vec{E} = -\nabla \Phi.$$

$$\rho = n_i e - n_e e,$$

In equilibrium: $n_s = n_0 e^{-H/kT} = n_0 e^{-q_s \Phi/kT}$ Boltzmann/Gibbs
Linearize $n_e = n_0 + \tilde{n}, \qquad \Phi = \Phi_0 + \tilde{\Phi} = \tilde{\Phi}$

$$-\nabla^2 \Phi = 4\pi Q\delta(\vec{r}) + 4\pi e n_0 \left(e^{-e\Phi/kT} - e^{e\Phi/kT}\right)$$

$$e^{\mp e \Phi/kT} = 1 \mp e \Phi/kT + \dots$$

$$-\nabla^2 \Phi + \frac{1}{\lambda_D^2} \Phi = 4\pi Q\delta(\vec{r}), \qquad \lambda_D^{-2} = \frac{4\pi (n_{0e} + n_{0i})e^2}{kT}$$

r

For typical ITER parameters, T=10 keV n_e=10¹⁴ cm⁻³: $\lambda_D \approx 0.5 \times 10^{-2} \text{ cm}$

Physical implications of Debye shielding

- Although any individual particle is only slightly repelled or attracted by a particular nearby particle or imposed external charge, when this effect is added up over the many particles within a Debye radius, the net effect can be a strong shielding of charges on scales larger than a Debye radius.
- Another way to think about this: the weak-coupling property of nearest neighbor particles in a plasma means that the particles are uncorrelated (i.e., at random positions) to lowest order. But the weak correlation at next order can add up over many particles to give important collective effects on scales larger than a Debye radius.

The Plasma Parameter

A fundamental parameter used to characterize plasmas is the number of particles in a Debye sphere, Λ , a.k.a. "the plasma parameter:

$$\Lambda = n \frac{4\pi}{3} \lambda_D^3 \sim 10^8 \quad \text{for typical ITER parameters}$$

(A handy formula for Λ is on p. 29 of the NRL Plasma Formulary)

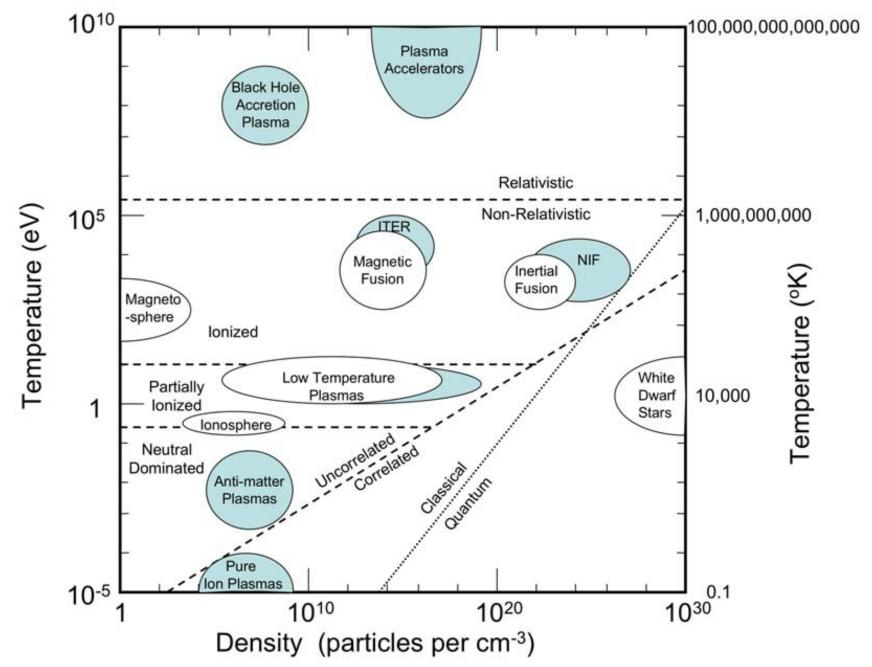
It turns out that the ratio of the potential energy between typical nearest neighbor particles to their typical kinetic energy (calculated a few slides back) can be expressed as

$$\frac{\text{Potential Energy}}{\text{Kinetic Energy}} \approx \frac{e^2 n^{1/3}}{T} = \frac{1}{(36 \pi)^{1/3}} \Lambda^{2/3}$$

Thus $\Lambda >>1$ implies the plasma is in the weakly-coupled limit. We will find that it also implies that the mean free path is long compared to the Debye length.

Wide range of possible plasma parameters.

Plasmas above the line marked "Uncorrelated-Correlated" correspond to $\Lambda >> 1$



Plasma Science: Advancing Knowledge in the National Interest (2007), National Research Council, <u>http://books.nap.edu/openbook.php?record_id=11960&page=9</u>


See also NRL Formulary version of this plot.

APPROXIMATE MAGNITUDES IN SOME TYPICAL PLASMAS

Plasma Type	$n \text{ cm}^{-3}$	$T \mathrm{eV}$	$\omega_{pe} \mathrm{sec}^{-1}$	$\lambda_D~{ m cm}$	$n{\lambda_D}^3$	$\nu_{ei} \mathrm{sec}^{-1}$
Interstellar gas	1	1	6×10^4	7×10^2	4×10^8	7×10^{-5}
Gaseous nebula	10^{3}	1	2×10^6	20	8×10^6	6×10^{-2}
Solar Corona	10^{9}	10^{2}	2×10^9	2×10^{-1}	8×10^6	60
Diffuse hot plasma	10^{12}	10^{2}	6×10^{10}	7×10^{-3}	4×10^5	40
Solar atmosphere, gas discharge	10^{14}	1	6×10^{11}	7×10^{-5}	40	2×10^9
Warm plasma	10^{14}	10	6×10^{11}	2×10^{-4}	8×10^2	10^{7}
Hot plasma	10^{14}	10^{2}	6×10^{11}	7×10^{-4}	4×10^4	4×10^6
Thermonuclear plasma	10^{15}	10^{4}	2×10^{12}	2×10^{-3}	8×10^6	5×10^4
Theta pinch	10^{16}	10^{2}	6×10^{12}	7×10^{-5}	4×10^3	3×10^8
Dense hot plasma	10^{18}	10^{2}	6×10^{13}	7×10^{-6}	4×10^2	2×10^{10}
Laser Plasma	10^{20}	10^{2}	6×10^{14}	7×10^{-7}	40	2×10^{12}

From NRL Plasma Formulary (very useful)

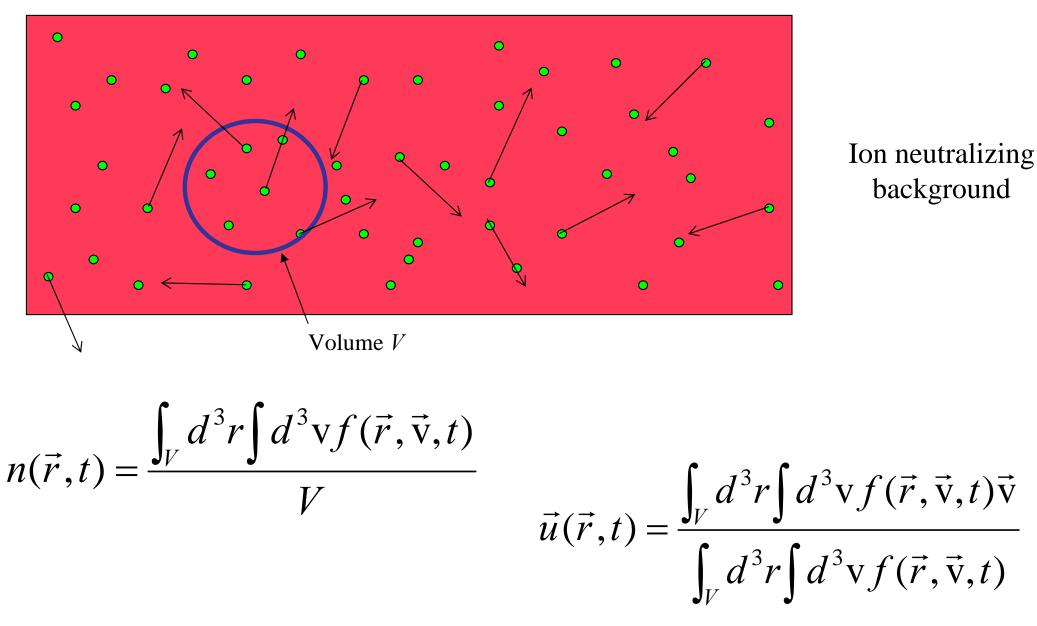
Models of Plasma



Quasi-neutral plasma

Ion neutralizing background

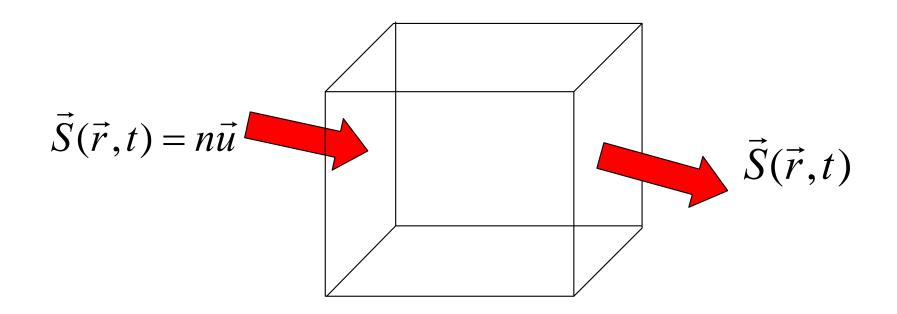
Fluid Model of Plasma



n = real-space density of particles f = phase-space density of particles

v = particle velocity,u = fluid velocity = average particle velocity

Fluid Equations




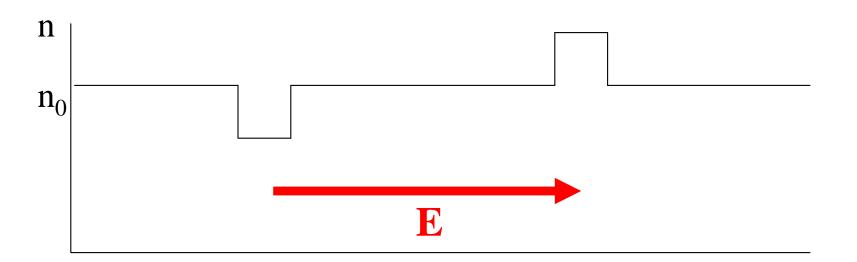
$$\frac{dN}{dt} = \int_{V} \vec{S} \cdot d\vec{A}$$

Continuity Equation

 $\frac{\partial}{\partial t}n + \nabla \cdot (n\vec{u}) = 0$

Set up plasma oscillation





Cold Fluid Equations

$$\nabla \bullet \vec{E} = 4\pi e(n_0 - n_e)$$

Poisson's equation

 $\frac{\upsilon}{\partial t} n_e + \nabla \cdot \left(n_e \vec{\mathbf{v}} \right) = 0$ Particle conservation

$$\frac{\partial}{\partial t}n_{e}m\vec{\mathbf{v}} + \nabla\cdot\left(n_{e}m\vec{\mathbf{v}}\vec{\mathbf{v}}\right) = -\nabla p_{e} + n_{e}q_{e}\left(\vec{E} + \frac{\vec{\mathbf{v}}\times\vec{B}}{c}\right)$$

(In the rest of these notes we will be dealing only with the fluid velocity, not individual particle velocities, and will denote the fluid velocity by v, not *u*.) Momentum conservation. cold fluid limit $p \rightarrow 0$, & B=0 or $\vec{v} \parallel \vec{B}$. ignore viscous tensor and drag terms.

Plasma Oscillations (1)

$$\nabla \bullet \vec{E} = 4\pi e(n_0 - n_e)$$
$$\frac{\partial}{\partial t}n_e + \nabla \cdot n_e \vec{v} = 0$$

Poisson's equation

Particle conservation

$$\frac{\partial}{\partial t}n_e m_e \vec{\mathbf{v}} + \nabla \cdot \left(n_e m_e \vec{\mathbf{v}} \vec{\mathbf{v}}\right) = -n_e e \vec{E}$$

Momentum conservation

Linearize for small perturbations

$$n_e = n_0 + \tilde{n}(\vec{r}, t)$$
$$\vec{v} = \vec{v}_0 + \tilde{\vec{v}}(\vec{r}, t)$$
$$\vec{E} = \vec{E}_0 + \tilde{\vec{E}}(\vec{r}, t)$$

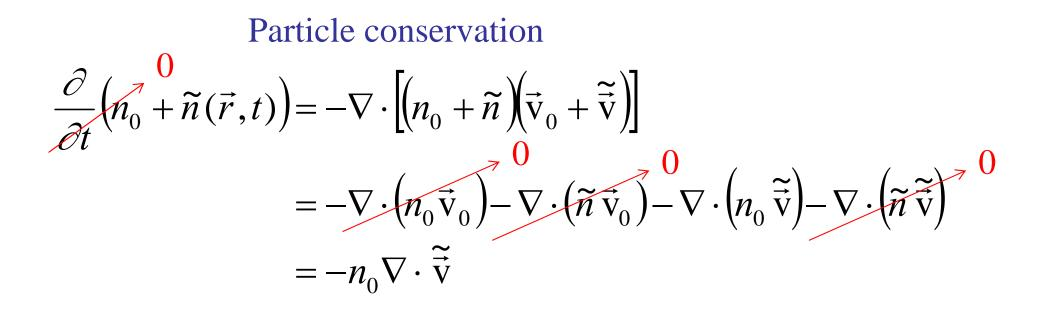
 $\nabla \bullet \left(\vec{E}_0 + \vec{\tilde{E}} \right) = \nabla \bullet \vec{\tilde{E}} = -4\pi e \tilde{n}$

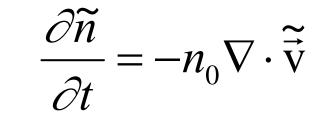
Assume

$$n_i = n_0$$
$$\vec{v}_0 = 0$$
$$\vec{E}_0 = 0$$

Linearized Poisson's equation

Plasma Oscillations (2)



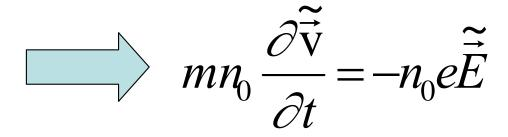


Linearized Particle Conservation Equation

Plasma Oscillations (3)

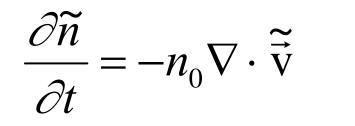
 $\frac{\partial}{\partial t} n_e m \vec{v} + \nabla \cdot \left(n_e m \vec{v} \vec{v} \right) = -n_e e \vec{E} \quad \text{Momentum conservation}$

$$m\frac{\partial}{\partial t}\left(n_{0}+\widetilde{n}\left(\vec{v}_{0}+\widetilde{\vec{v}}\right)+\nabla\cdot\left(\left(n_{0}+\widetilde{n}\right)m\widetilde{\vec{v}}\widetilde{\vec{v}}\right)^{0}=-(n_{0}+\widetilde{n})e\widetilde{\vec{E}}$$



Linearized momentum equation

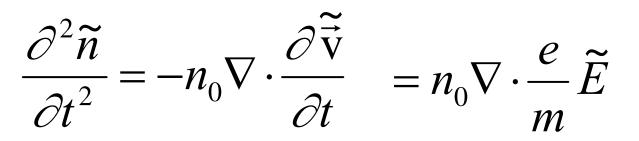
Derivation of Cold Plasma Oscillations





$$m\frac{\partial \vec{v}}{\partial t} = -e\vec{\vec{E}}$$

or



use $\nabla \bullet \tilde{E} = -4 \pi e \tilde{n}$

Plasma frequency

 $= -\omega_p^2 \widetilde{n}$ $\omega_p^2 = \frac{4\pi n_0 e^2}{m_e}$

Plasma Oscillations

$$\nabla \bullet \vec{E} = 4\pi e(n_0 - n_e) = -4\pi e\tilde{n}$$
 Poisson's equation

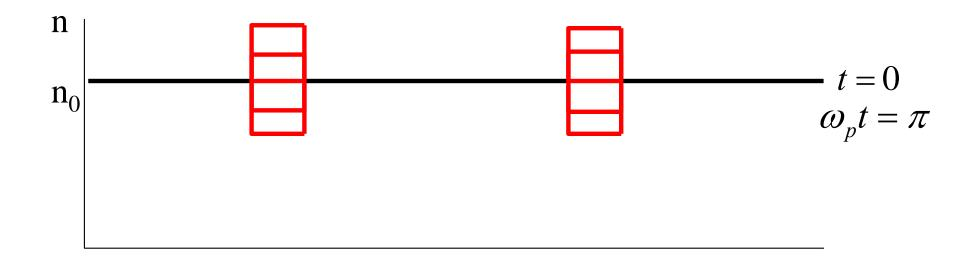
$$\frac{\partial}{\partial} n_e + \nabla \cdot n_e v = 0$$
 Particle conservation

$$\frac{\partial}{\partial} n_e mv + \nabla \cdot n_e mvv = eE$$
 Momentum conservation

$$\frac{\partial^2}{\partial t^2} \tilde{n} + \omega_p^2 \tilde{n} = 0$$

$$\tilde{n} = A(\vec{r}) \cos \omega_p t + B(\vec{r}) \sin \omega_p t$$

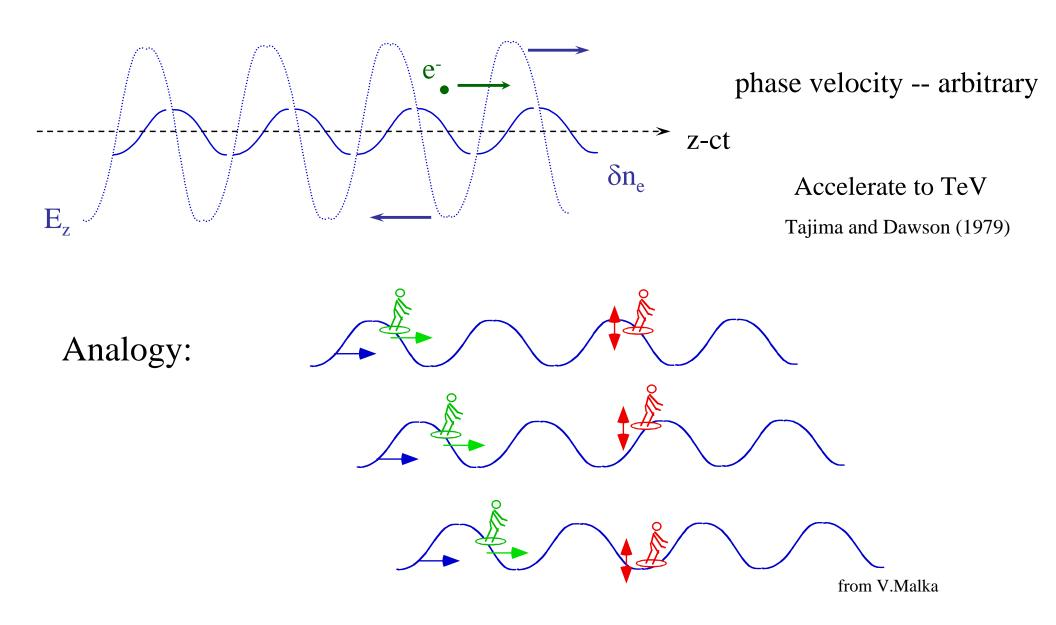
Set up plasma oscillation



Other possibilities:

$$\Phi(x,t) = A(x) \cos[\omega_p (t - x/c)]$$

Electron acceleration in a plasma wave



Accelerating Gradient in Plasma

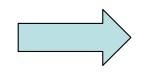
Conventional Accelerator

Gradients ~ 20 MeV/m at 3GHz 1 TeV Collider requires 50 km Peak gradients limited by breakdown

Plasma Accelerator

High fields, No breakdown (Tajima and Dawson, 1979)

Example



 $n_0 = 10^{18} \text{cm}^{-3}$

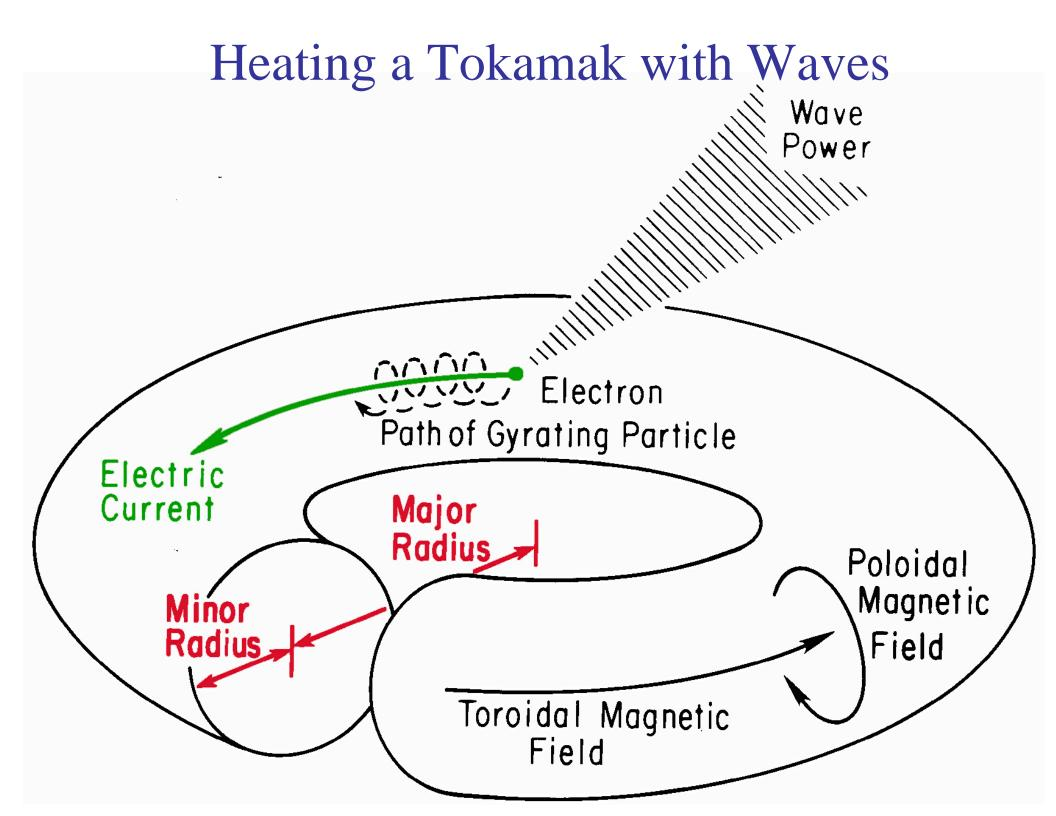
eE=100 GeV/m

Note: For v << c,
$$\frac{v_{osc}}{c} \approx \frac{\tilde{n}}{n_0}$$

Particles accelerated to relativistic energies, even as plasma motion is not


$$\nabla \bullet \vec{E} = -4 \pi e \tilde{n}$$
$$\tilde{n}_{MAX} \approx n_0$$
$$k = \frac{\omega_p}{c}$$
$$e E_{MAX} \approx \sqrt{n_0} GeV/cm$$

 $/ \underbrace{\vee}/ \setminus / \setminus / \setminus / -$



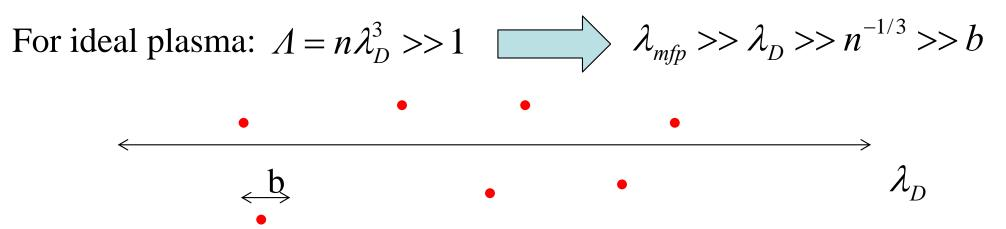
Tore Supra new LH coupler (2001)

Antenna fully designed for long pulse operation: 4 MW, 1000 s, 3.7 GHz (tested up to 3 MW, 9.5 s) Limited power density -----(25 MW/m² at full power and n_{//0} = 2) Actively cooled side limiter --(exhaust capability:10 MW/m²)



48 active / 9 passive waveguides

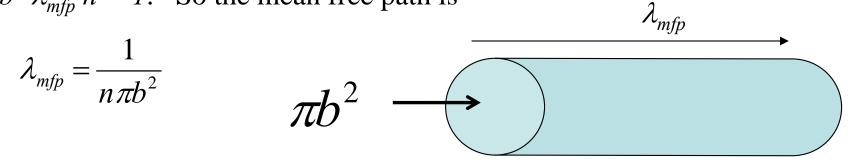
Ideal Plasma



In order for two particles to undergo a 90-degree scattering off of each other, they must get within a distance b where the potential energy is comparable to the kinetic energy:

$$e^2 / b \approx T$$
 or $b = e^2 / T$

As a particle moves, it sweeps out a cylinder of cross-section πb^2 (the crosssection for scattering). The probability that a particle will have undergone a 90degree collision will be about unity if the volume of this cylinder contains about 1 particle: $\pi b^2 \lambda_{mfp} n = 1$. So the mean free path is



Collisions are relatively weak in plasmas

It turns out that the final mean-free path (and collision rate) is enhanced by a factor of approximately $ln(\Lambda)$, due to the dominance of small-angle scattering events. (Though they cause less scattering in a single event, they are more numerous than a single 90-degree scattering event). Typical $ln(\Lambda) \sim 15$.

With a few lines of algebra, one can show that

$$\frac{\lambda_{mfp}}{\lambda_D} \sim \frac{\Lambda}{\ln{(\Lambda)}} \sim 10^7$$

Similarly, the electron plasma frequency is larger than the collision frequency by this ratio.

In hot magnetic fusion plasmas, λ_{mfp} can be of the order of kilometers, many times around the torus (thus standard fluid equations can break down). In colder denser plasmas, λ_{mfp} may be small compared to the device size, though still large compared to λ_D .

Review Fundamental Length Scales of a Plasma y^{wtb} ,9 Average ۸D Mean-free r Avg. interparticle Debye Distance of path between Shielding closest approach collisions. length spacing for 90° scatter _1/3 N Amfp γ° 1 2 • b -1/3 $\sum_{i=1}^{n}$ $\Lambda \sim n \lambda_p^3$ = # of particles in Debye Sphere 10-2 $\frac{10^{6}}{15} \sim 10^{5}$: 10-6 1 $\lambda_0 \sim 10^{-2} \text{ cm}$ TFTR 7mfp ~ 100 m

Implications:

$$\frac{P.E.}{K.E.} \sim \frac{\frac{e^2}{n^{-1/3}}}{\frac{mv^2}{mv^2}} \sim \frac{e^2 n^{1/3}}{T} \sim \frac{1}{\sqrt{2^{1/3}}}$$

$$\frac{P.E. of Debye Cloud}{T} \sim \frac{\frac{\Lambda e^2}{\lambda_0}}{T} \sim 1$$

$$\frac{\text{Fundamental Time Scales}}{\text{You should be able to derive electron plasma oscillations}}$$

$$w^{2} = w_{pe}^{2} \qquad (+ 3h^{2}v_{te}^{2} + \cdots + \text{Landau damping})$$

$$\frac{u}{4\pi \text{ ne}e^{2}}$$

$$M_{e}$$

$$\lambda_{b} = \frac{v_{te}}{w_{pe}} \qquad v_{te} = \sqrt{\frac{Te}{Me}}$$
Collision frequency $\frac{T}{w_{pe}} \sim \frac{\ln \Lambda}{\Lambda} \ll 1$

,

Further Plasma References

- <u>www.plasmacoalition.org</u>
- NRL Plasma Formulary: <u>http://wwwppd.nrl.navy.mil/nrlformulary/</u>
- Plasma Science: Advancing Knowledge in the National Interest (2007), National Research Council, <u>http://books.nap.edu/openbook.php?record_id=11960&page=9</u>
- <u>www.pppl.gov</u>
- many more...
- Textbooks:
- F. F. Chen simplest introduction with many physical insights
- Goldston & Rutherford, somewhat more advanced, but still for beginning graduate student or upper level undergraduate
- Many others, some much more mathematical or advanced: Hazeltine & Waelbroeck, Friedberg, Boyd & Sanderson, Dendy, Bittencourt, Wesson, Krall & Trivelpiece, Miyamoto, Ichimaru, Kulsrud, Spitzer, Stix, others
- Blandford & Thorne's draft book has chapters on plasma physics: http://www.pma.caltech.edu/Courses/ph136/yr2006/text.html